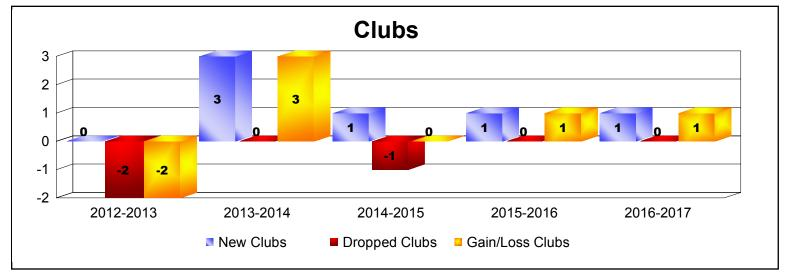
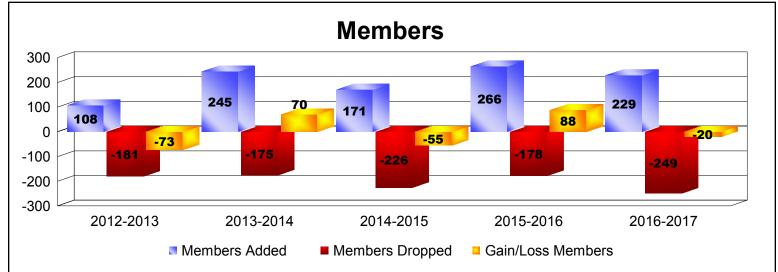
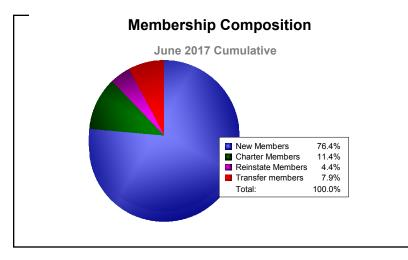
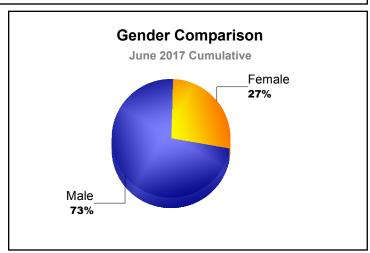
District 201V14 As of June 2017 Cumulative

Year	New Clubs	Dropped Clubs	Gain/ Loss Clubs	New Members	Charter Members	Reinstate Members	Transfer Members	Total Member Added	Total Members Dropped	Gain/ Loss Members
2012-2013	0	-2	-2	98	0	3	7	108	-181	-73
2013-2014	3	0	3	156	67	8	14	245	-175	70
2014-2015	1	-1	0	126	23	3	19	171	-226	-55
2015-2016	1	0	1	168	81	7	10	266	-178	88
2016-2017	1	0	1	175	26	10	18	229	-249	-20
Average	1	-1	1	145	39	6	14	204	-202	2









MBR0065 Page 1 of 1 7/21/2017 12:51:01PM